


~ Adams Public Library System ~

	Book Title	Author
901.		
902.		
903.		
904.		
905.		
906.		
907.		
908.		
909.		
90.		
q 1.		
q 12.		
q 13.		
914.		
915.		
916.		
917.		
98.		
qq.		
920.		
92 l.		
q22 .		
q 23.		
924.		
925.		
	·	


Be interactive. As you read to your child, ask questions, such as "What has happened so far in the story?" or "What do you think will happen next?" Have your child retell the story. Count objects on the page together to help strengthen early math skills.



~ Adams Public Library System ~

	Book Title	Author
926.		
927 .		
928.		
q2q .		
930.		
93 l.		
932 .		
q 33.		
934 .		
935.		
936.		
937 .		
938.		
d3d		
940.		
941.		
942.		
943.		
944.		
945.		
946.		
947.		
948.		
q4q.		
950.		


Read with expression - have fun! Using inflection and maintaining the same highs and lows in your voice at the same point in a story helps your child begin to remember the words. Tell and talk about stories, say nursery rhymes, and sing songs.



~ Adams Public Library System ~

	Book Title	Author
95 I.		
952.		
9 53.		
954.		
955.		
956.		
957 .		
958.		
959.		
960.		
96 I.		
962.		
963.		
964.		
965.		
966.		
967.		
968.		
969 .		
970.		
97 I.		
972.		
973.		
974.		
975.		

Just keep reading. Reading to your child helps him or her develop a habit of listening to stories and loving books. Make reading a part of your daily routine! One of the most important pieces of advice is to make sure you are reading to your child early and often.



~ Adams Public Library System ~

	Book Title	Author
976.		
977.		
978.		
979.		
980.		
98 I.		
982 .		
983 .		
984.		
985.		
986.		
987.		
988.		
989 .		
990.		
99 I.		
qq2.		
dd3		
qq4.		
995.		
996 .		
997.		
qq8.		
qqq.		
· I,000.		

CONGRATULATIONS - You did it! You have read 1,000 books.

Just a reminder to bring your completed journal pages to either Decatur or Geneva to receive your book and have your name and picture added to the Reading Wall of Fame!